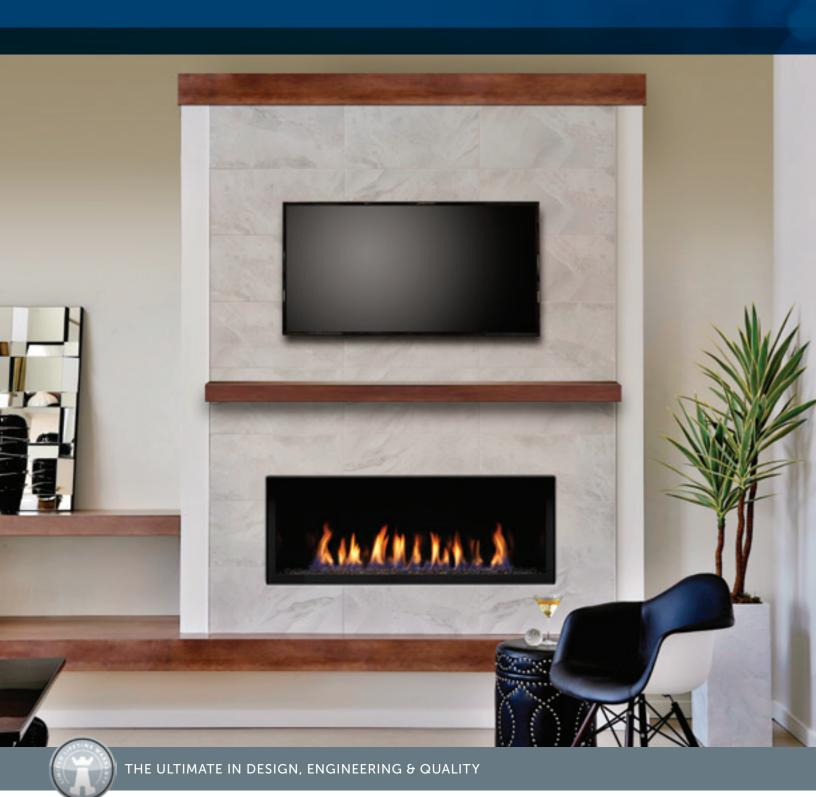


VRB46

DIRECT VENT GAS FIREPLACE





The ultimate in Zero Clearance Direct Vent Fireplaces for new home construction or renovation, and your best choice for installation anywhere throughout your home.

VRB46 DIRECT VENT GAS FIREPLACE



STANDARD FEATURES

- Hi/Low Millivolt or IPI valve system will operate during power failures.
- Decorative Bronze Glass
- Mobile Home, Bedroom and Bed Sitting Room approve
- Safety Screen Barrier

OPTIONAL FEATURES

Fan Kit

Heat activated with variable speed control

Wall Mount Thermostat

Standard On/Off or Programmable 5 day (weekday) and 2 day (weekend)

Remote Control

On/Off, Thermostat On/Off, Thermostat On/Off modulating, Thermostat On/Off modulating and fan control

Universal Light Kit

Accent Lighting – Two Lamps

Porcelain Reflective Liner

Cannonballs

Enclosure Grill





STYLING







Porcelain Reflective

Multi-coloured Cannonballs

Decorative Ember Glass - Bronze

THE ULTIMATE IN DESIGN, ENGINEERING & QUALITY

Model Fuel Gas Control Input Max. Input Min. FE (P.4.1-15) Glass Size Venting VRB46N/NE Natural Millivolt / IPI 23,250 BTU 15,750 BTU 67.94% / 70.65% 40 5/8" x 13 7/8"

4/7" Kingsman Flex Vent Only

VRB46LP/LPE Propane Millivolt / IPI 23,250 BTU 17,750 BTU 70.95% / 73.94% 40 5/8" x 13 7/8"

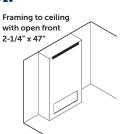
Warm up your favourite room with the beauty of a Linear Fireplace.

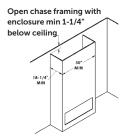
VENTED CHASE OPTION

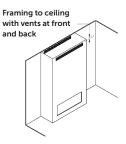
When installing a TV above the fireplace, Cool Touch Walls, or reduced Mantel Clearances, the chase of the fireplace must be vented. This can be done by either installing a grill on the front of chase or side grills (for a chase that bumps out in to a room) or be open at the top of the chase. (See illustrations and manual for further information).

Minimum enclosure height for a vented chase is 70" from bottom of fireplace, ventilation of a 105 in² of minimum free air opening is required. Choose between our V46EG Enclosure Grill or Custom Grill (if custom grills are used the louvers cannot slope) or adequate ventilation opening as stated in the manual. Grill or opening must be within 2" of chase top/ceiling.

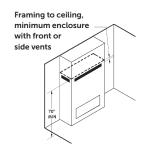
NOTE: To vent the fireplace chase, removal of vent shields from the fireplace is required.



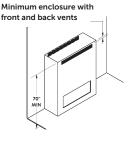










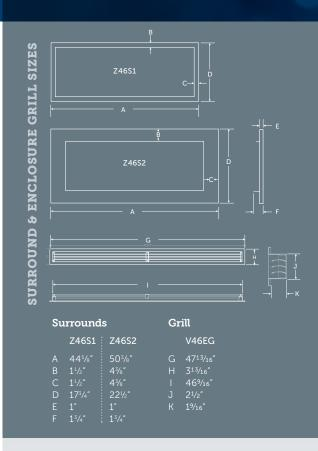












SPECIFICATIONS (IN.)

FIREPLACE DIMENSIONS

Width Height Depth VBR46 46¹/₄" 43¹/₂" 17⁷/₈"

FRAMING DIMENSIONS

Width Height Depth VRB46 47" 433/4" 181/4"

- VRB46N Zero Clearance Direct Vent Gas Fireplace Natural Gas, ZRB46S2BL Surround Stainless Steel, ZRB46PL Porcelain Liners.
- 2. VRB46N Zero Clearance Direct Vent Gas Fireplace Natural Gas, ZRB46S1BL Surround Black, ZRB46PL Porcelain Liners.
- 3. VRB46N Zero Clearance Direct Vent Gas Fireplace Natural Gas, ZRB46S1BL Surround Black, RBCB1 Cannonballs x 14, ZRB46PL Porcelain Liners.
- 4. ZRB46N Zero Clearance Direct Vent Gas Fireplace Natural Gas, ZRB46S1SS Surround Stainless Steel, ZRB46PL Porcelain Liners.



2340 Logan Avenue Winnipeg, Manitoba, Canada R2R 2V3 Phone: (204) 632-1962 Fax: (204) 632-1960 www.kingsmanfireplaces.com

VRB46 DIRECT VENT GAS FIREPLACE





*Components may have to be ordered separately to create a complete unit. Discuss with your local Kingsman dealer for clarification.
Kingsman Fireplaces maintains a program of continuous testing, refinement and improvements of all its products. Some aspect of units shown here may be changed at any time without notice or obligation

